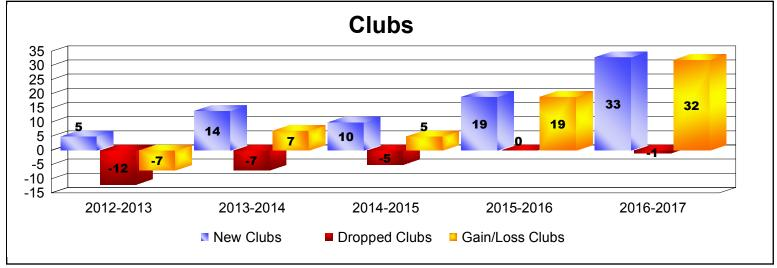
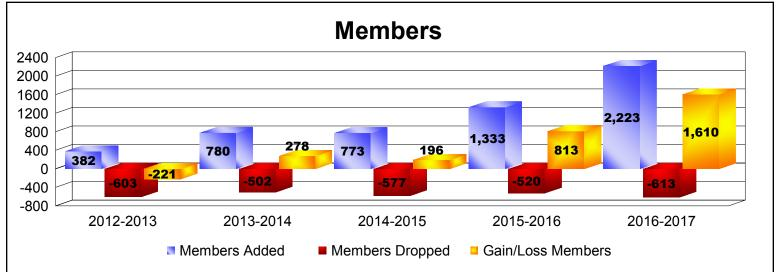
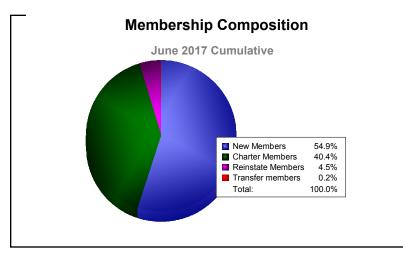
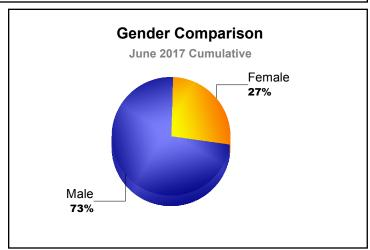
District 325A2 As of June 2017 Cumulative

Year	New Clubs	Dropped Clubs	Gain/ Loss Clubs	New Members	Charter Members	Reinstate Members	Transfer Members	Total Member Added	Total Members Dropped	Gain/ Loss Members
2012-2013	5	-12	-7	219	155	5	3	382	-603	-221
2013-2014	14	-7	7	360	408	10	2	780	-502	278
2014-2015	10	-5	5	437	279	53	4	773	-577	196
2015-2016	19	0	19	712	513	105	3	1333	-520	813
2016-2017	33	-1	32	1220	899	100	4	2223	-613	1610
Average	16	-5	11	590	451	55	3	1098	-563	535









MBR0065 Page 1 of 1 7/21/2017 12:51:30PM